



# 2023 VITRELUX

### Single Wall Connecting Flue System

### The ideal solution for:

Multi-fuel Woodburning Biomass Pellet Gas & Oil

Made in the UK 102mm - 153mm available from stock

Contact

sales@midthermflue.co.uk midthermflue.co.uk 0333 456 8000

## Single Wall Vitrelux High Temperature Connecting Flue System

Vitreux flue pipe is a single wall connecting flue pipe with a high temperature, acid resistant enamel coating. Lengths and elbows are available with doors which allow for cleaning access and can be removed and refitted without chipping.

Vitrelux products are all manufactured and stocked at our factory in the United Kingdom allowing for fast delivery.

Available from stock in 102mm to 153mm

Matt Black available from stock and a limited range in Gloss Black

#### Suitable For:

- Gas and Oil
- Solid Fuel
- Multi-fuel
- Pellet
- Biomass

600°C normal operating temperature

127mm and 152mm diameter constructed from 1.0mm zero carbon steel

102mm diameter constructed from 0.9mm zero carbon steel

2 coats of high temperature acid resistant vitreous enamel



### **1 Year Warranty**

Available with a 1 year manufacturers warranty for properly maintained Vitrelux installations, please see our website for full details and requirements.

#### **Quality Assurance**

Midtherm Vitrelux is manufactured under ISO 9001 accredited quality management systems, with CE Certification, and we are also a HETAS registered manufacturer.







## VITRELUX Specification & Finish

#### **Vitrelux Specification**

Internal Diameter (Socket sizes)	Prod. Dia Order Code	04	05	06
	I/D mm	102	127	153
External Diameter	O/D mm	105	130	156
	I/D mm	97	121	147
Spigot Sizes	O/D mm	99	124	150

Construction

1.0mm zero carbon steel in sizes 127mm to 202mm and 0.9mm in 102mm only. Coated with two layers of high temperature and acid resistant vitreous enamel. Precision rolled and laser welded pipe, continuous seam weld on bends.

#### Vitrelux Designations

Designation Type	Product BS EN 1856-2 Connecting Flue Pipe	Installation Designation
Connecting Flue 127-153mm	EN 1856-2 T600 N1 D VmL80100 G600	T600 N1 D3 G
Connecting Flue 127-153mm	EN 1856-2 T450 N1 D VmL80100 G500	T450 N1 D3 G
Connecting Flue 102mm	EN 1856-2 T600 N1 D VmL80090 G600	T600 N1 D3 G
Connecting Flue 102mm	EN 1856-2 T450 N1 D VmL80090 G500	T450 N1 D3 G

Designations only apply to systems installed in compliance with the appropriate installation instructions. Where xx = 3 x diameter with a minimum of 375mm.



#### Product Codes

Product	Code	Notes
Vitrelux	03	102-153mm
Gloss Black Vitrelux	23	102-153mm limited range

#### **Gloss Black**

+

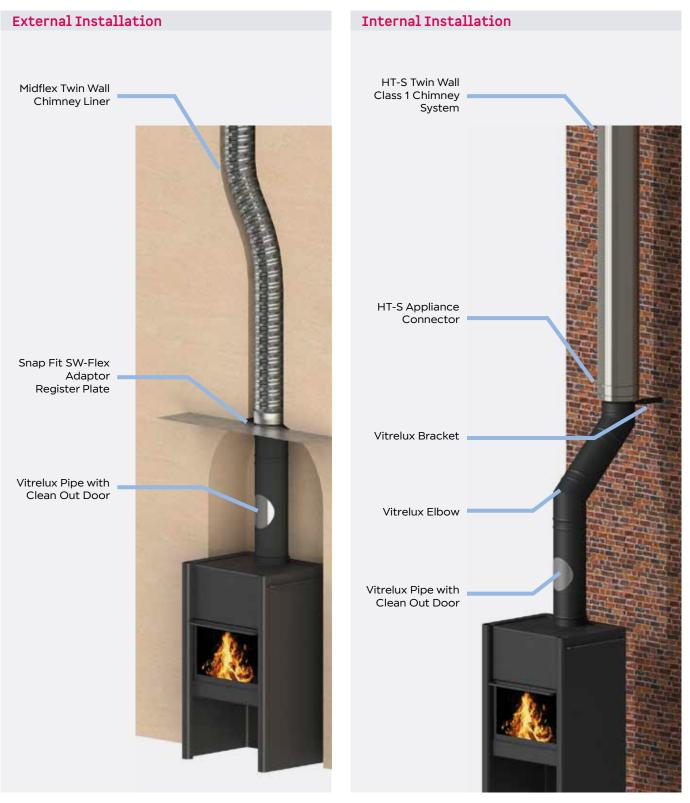
A selected range of items are available in gloss black finish.

Our enamel have two coats, a ground coat layer and top coat layer, for both gloss and matt black. It's extremely durable and long lasting, easy to clean, fade resistant, acid resistant. The two coats give the enamel better adhesion to the pipe.

Items with this symbol are painted in gloss black finish

## **Typical Installation**

## Installation Type:



## VITRELUX Installation Requirements

Data Plates

installations.

#### **Cleaning Access**

Cleaning access must be provided either through the appliance or removable access doors available in our components.



#### **Carbon Monoxide Alarms**

Carbon Monoxide alarms are required with all installations.

We stock carbon monoxide alarm which features a 7 year life span and warranty. Check with the sales office for availability.



Order Code 009000

MIDTHERM

#### Installers

Flue systems are designed to safely and legally carry away toxic fumes and exhaust heat without risk of fire, therefore It is required that all installations are carried out by accredited installers and in compliance with all current regulatory requirements.

To comply with building regulations, a completed data plate must be installed and on display with all new



Order Code 009000A

#### Get in touch...

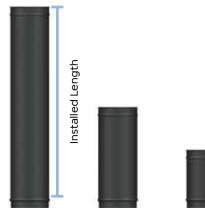
Please contact us or visit our website for detailed certification, installation, maintenance and warranty information.

Telephone: 0333 456 8000

Email: sales@midthermflue.co.uk

Online: www.midthermflue.co.uk

## Lengths



#### Standard Lengths (VP)

Length	100mm	130mm	150mm		
1000mm (960mm inst) <b>+</b>	030104	030105	030106		
500mm (460mm inst) <b>+</b>	030204	030205	030206		
250mm (250mm inst) <b>+</b>	030304	030305	030306		
75mm (75mm inst)	030404	030405	030406		
Ctandard fixed lengths for installation directly from an appliance					

Standard fixed lengths for installation directly from an appliance.

#### Lengths with Clean Out Door (VPD)

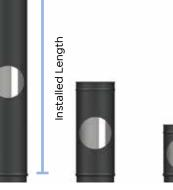
Length	100mm	130mm	150mm
1000mm (960mm inst) <b>+</b>	030804	030805	030806
500mm (460mm inst) <b>+</b>	030904	030905	030906
250mm (250mm inst)	033604	033605	033606

Provides cleaning access for the flue. Door in brushed stainless steel finish as standard. Available with a matt black door on request.

#### Adjustable Lengths (AVP)

100mm	130mm	150mm
030504	030505	030506
030604	030605	030606
030704	030705	030706
	030504 030604	030504 030505   030604 030605

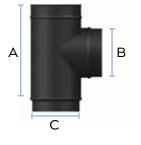
Adjustable lengths slide inside a fixed length to give you an adjustabe height.

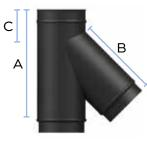




## Tees & Offsets

## Tees (VT)







Diameter Code	04	05	06				
90° Tee +	90° Tee + Code 0310						
Internal Diameter	100	130	150				
Dimension A	250	280	300				
Dimension B	125	140	150				
Dimension C	78	93	105				
45° Tee			Code 0311**				
Internal Diameter	100	130	150				
Dimension A	300	310	365				
Dimension B	231	238	260				
Dimension C	94	99	105				
Soot Box Tee Cap (SB) +			Code 0312**				
Internal Diameter	100	130	150				
Dimension A		75					
Plain Ends Adaptor (VPPE)			Code 0328**				
Internal Diameter	100	130	150				
Dimension A		75					

## Offsets (VO)

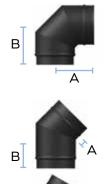
50mm		Code 0355**
Internal Diameter	130	150
Installed Height	214	224
Overall Height	254	264
75mm		Code 0355**A
75mm Internal Diameter	130	<b>Code 0355**A</b> 150
	130 239	

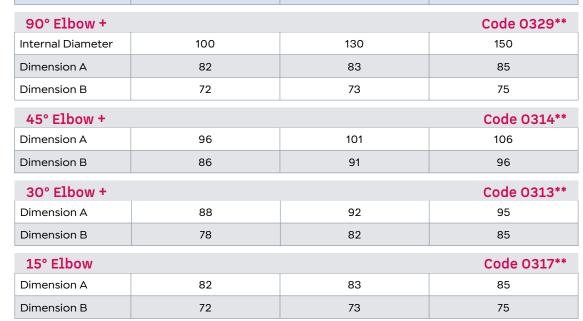
100mm	Code 0355**B	
Internal Diameter	130	150
Installed Height	264	274
Overall Height	304	314



## Elbows (VE)

Diameter Code





05

06

#### Offset Dimensions for Elbows

04

Diameter C	Code		04	05	06
Length	Elbow	Dim	100	130	150
10	15	0	288	289	289
		Н	1228	1235	1241
1000	30	0	563	567	570
1000	30	Н	1142	1155	1167
	45	0	807	815	822
	45	Н	989	1006	1024
	15	0	156	159	160
_	15	Н	745	752	758
500	30	0	313	317	320
500	30	Н	709	722	734
	45	0	453	461	468
	45	Н	635	652	670
	15	0	105	106	106
	15	Н	542	549	555
250	30	0	208	212	215
230	30	Н	528	541	553
	45	0	305	313	320
	45	Н	487	504	522
	15	0	59	60	60
	15	Н	373	380	386
75	30	0	121	125	128
75	30	Н	376	389	401
	45	0	181	189	196
	45	Н	363	380	398
	15	0	40	41	41
	10	Н	301	308	314
Without	30	0	83	87	90
Length	30	Н	311	324	336
	45	0	128	136	143
45	45	Н	310	327	345



## **Offset Dimensions**

## Elbows with Clean Out Doors (VED)



Diameter Code	04	05	06				
90° Elbow Code 0319*							
Internal Diameter	100	130	150				
Dimension A	125	140	180				
Dimension B	72	73	75				
45° Elbow +			Code 0316**				
Dimension A	156	167	161				
Dimension B	86	91	96				
30° Elbow			Code 0315**				
Dimension A	163	167	170				
Dimension B	78	82	85				
15° Elbow Code 0318**							
Dimension A	157	173	180				
Dimension B	72	73	75				





Diameter C	Code		04	05	06
Length	Elbow	Dim	100	130	150
15	0	288	289	289	
	15	Н	1303	1325	1336
1000	30	0	563	567	570
1000	30	Н	1217	1230	1242
	45	0	807	815	822
	43	н	1049	1073	1079
	15	0	159	160	161
	15	Н	822	841	854
500	30	0	313	317	320
300	30	Н	783	798	809
	45	0	453	461	468
	45	н	696	719	725
	15	0	105	106	106
	15	Н	619	639	651
250	30	0	208	212	215
230	30	н	601	616	627
	45	0	305	313	320
	45	н	547	571	577
	15	0	59	60	61
	15	н	450	469	482
75	30	0	121	125	128
/5	30	Н	450	465	476
	45	0	181	189	196
	40	Н	424	447	453
	15	0	40	41	41
	10	Н	376	398	409
Without	30	0	83	87	90
Length		Н	386	399	411
	45	0	128	136	143
	40	Н	370	394	400

#### Offset Dimensions for Elbows with Clean Out Doors

## Sundry Components



#### Doors

Diameter Code	04	05	06		
Replacement Cleaning Access Doors Matt Black					
Replacement Cleaning Access Door Matt Black	033204	033205	033206		
Replacement Cleaning access Door Stainless Steel	033204A	033205A	033206A		
Test Door	Code 033205B				
Test Door (130 - 150mm Pipe)	033205B				
Allows the flue draft to be tested. Replace with a standard door once test is complete.					







### Sundries

Internal Diameter

Diameter Code	04	05	06		
Pipe Increaser (VI) + Code 0320*					
Internal Diameter	N/A	130	150		
Installed Height	N/A	8	0		
Bracket (VB)			Code 0321**		
Internal Diameter	100	130	150		
Adjustable wall bracket 200mm - 275mm from the wall. Supplied in black as standard.					
Clip (VC)			Code 0323**		
Internal Diameter	100	130	150		
Manufacturered from stainless steel to provide a decorative finish to joints.					
Rosette (VR)			Code 0324**		
Internal Diameter	100	130	150		
Provides a neat finish where flue penetrates a non-combustible wall. Alternatively trim plates are available and are made to order supplied in stainless steel finish as standard.					
Cut Length Ada	Code 0337**				

Where no other solution is available this adaptor allows the Vitrelux pipework to connect to the flue system once it has been cut to size.

100

130

150









## **Complementary Ranges**

### **Midtherm Pyrus V**

Wood Burning Stove

The Midtherm Pyrus V is contemporary, efficient, and built to last.

Our achieved efficiency ratings go above and beyond current regulations, futureproofing your stove for years to come.

Sophisticated baffling and air inlet paths ensure the majority of the heat makes its way into the room, not out of the chimney.

Please see our "Perfect Flame" brochure for more details.





### Midflex Flexible Chimney Liner

Midtherm Midflex is a class 1 flexible flue liner, that is produced in both 316L and 904L grade stainless steel. It is used for lining existing brick chimneys. Midflex has been tested for a maximum operating temperature of 600°C.

## HT-S

Twin Wall Insulated High Temp

HT-S is designed with a sleek modern appearance, easy and consistent connection, with laser welded seams and machine formed joints using the latest techniques and technology. Used when there is no exisiting brick chimney, and can be used both internally and externally.







Midtherm House, New Road, Dudley, DY2 8SY t 01384 458800 w midtherm.com

Flue Systems | Laser Cutting | Powder Coating | Enamelling Re-engineering & Fabrications | UV Air Sanitisers | Catering & Sanitary Equipment

